
SIGHTLINE COMMERCIAL SOLUTIONS

Custom Picket Railing


The Classic picket railing system is available with a variety of vertical pickets or ornamental balusters, so you always get the desired look for your project. Flexible mounting methods allow Classic Rail to be used in nearly any location. Plus, there's a wide range of materials, finishes, colors and custom design options available to meet your facility requirements.



7008 Northland Drive, Minneapolis, Minnesota 55428 p: 1-877-215-7245 w: sightlinecommercial.com © 2023 Sightline Commercial Solutions, LLC. All rights reserved.

Custom Picket Railing







Specifications	
Material:	Aluminum, Stainless Steel, Steel
Finishes:	Aluminum: Anodized/High Performance Coatings/Architectural Powder Coat
	Stainless Steel: Brushed/Polished
	Steel: Galvanized/High Performance Coatings/Architectural Powder Coat
Height:	30", 36" or 42"
Post Spacing:	4' On Center
Frame:	Square Tube, Round Pipe, Flat Bar
Top Rail:	To match frame material and finish
Handrail:	Round Pipe (match frame material and finish)
Mount Type:	Top or Fascia w/ baseplates
Infill Options:	1/2" Round, 1/2" Square, or Custom Shape Pickets
Infill Configuration:	Horizontal or Vertical

*Custom options available

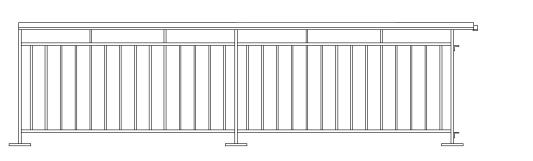


Custom Picket Railing

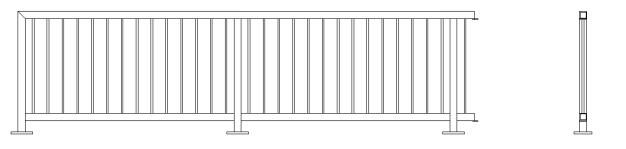


Frame Configurations

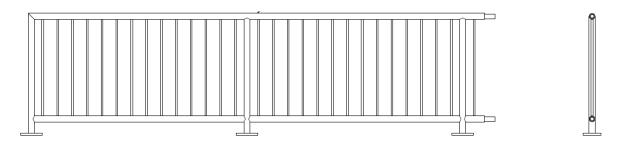




Square Tube Frame

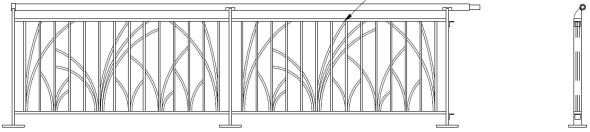


Round Pipe Frame



Custom Frames

CUSTOMIZE PICKETS OR DESIGN / TO ACHIEVE THE DESIRED LOOK




7008 Northland Drive, Minneapolis, Minnesota 55428 p: 1-877-215-7245 w: sightlinecommercial.com © 2023 Sightline Commercial Solutions, LLC. All rights reserved.

Custom Picket Railing


Mounting Options -

Top Mount





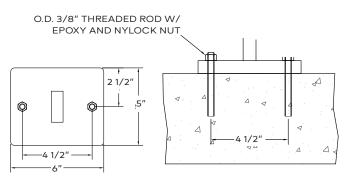






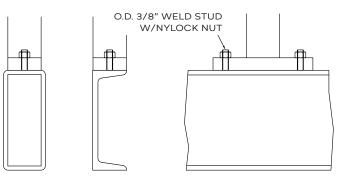
Custom Picket Railing





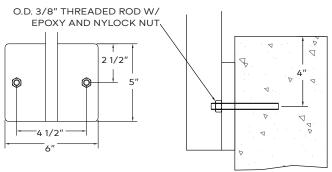
Dimensions dependent on geometry.

Stringer Mount



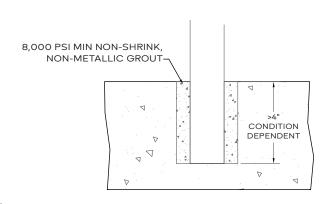
Dimensions dependent on geometry.

Fascia Mount Base Plate -



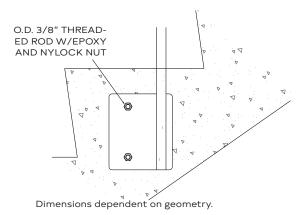
Dimensions dependent on geometry.

Core Mount —



Notes: Railings can be mounted to concrete or steel. Anchor size/Type may vary due to field conditions.

Fascia Mount Stair Base Plate -



7008 Northland Drive, Minneapolis, Minnesota 55428 p: 1-877-215-7245 w: sightlinecommercial.com © 2023 Sightline Commercial Solutions, LLC. All rights reserved.

