




Glass Railing System

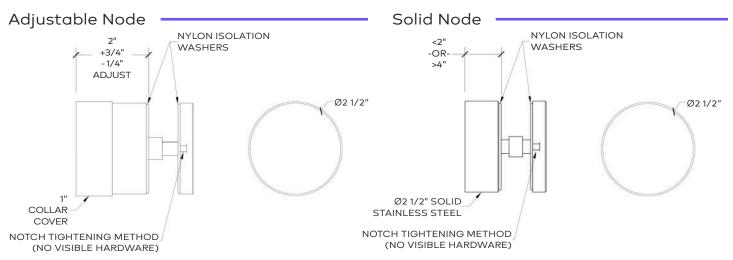
The Point[™] Series provides a sleek aesthetic feature to balconies, and stairways. A clean minimalistic option for any venue, it allows for a variety of handrail options eliminating the need for a vertical baluster.



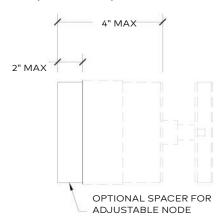
7008 Northland Drive, Minneapolis, Minnesota 55428 p: 1-877-215-7245 w: sightlinecommercial.com © 2023 Sightline Commercial Solutions, LLC. All rights reserved.

Glass Railing System





Node Spacer (Optional)





Specifications

| Node Size: | Adjustable: 2-1/2" diameter x 2" long (min) - 4" (max w/ spacer) offset |
|----------------|--|
| | Solid: 2-1/2" diameter x custom lengths available (<2" or >4") |
| Adjustment: | +3/4" & -1/4" in Z direction, adjustable thru glass (solid node is not adjustable) |
| Material: | Stainless Steel (suitable for interior or exterior applications) |
| Finish: | #4 Brushed Circumferential |
| Height: | 43" Guardrail, 36" Handrail |
| Loading: | Up to 80 PSF windload (see engineering for project specific loading) |
| Glass Options: | 9/16" to 13/16" Tempered-Laminated Clear Glass |
| Handrail: | 1.66" dia round pipe |
| Тор Сар: | Multiple custom options available |

*Custom Options Available

Glass Railing System



Node Configuration

Three standard node configurations are available:

- 4 node
- 6 node at seams
- 6 nodes

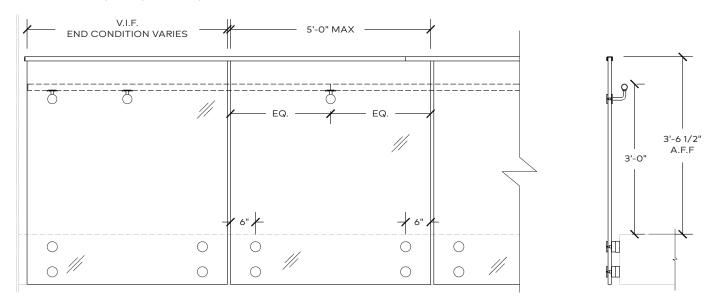
Rail Configuration

Two standard rail configurations are available:

- With Handrail
- Without Handrail

Contact Sightline Commercial Solutions for the best solution to meet the project requirements.

4-Node Mounting Configuration (Shown with Top Cap and optional handrail)



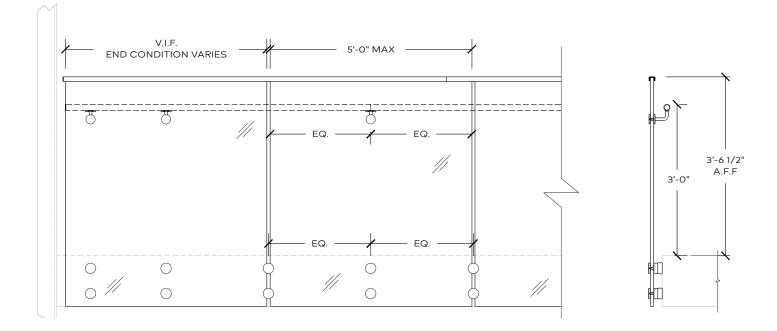




Glass Railing System

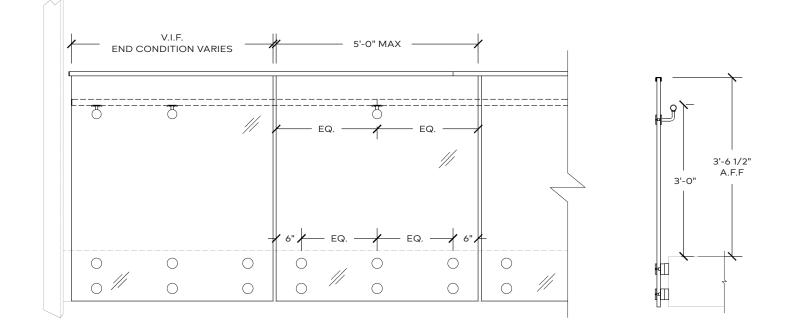
6-Node at Seams Configuration

(Shown with Top Cap and optional handrail)



6-Node Configuration

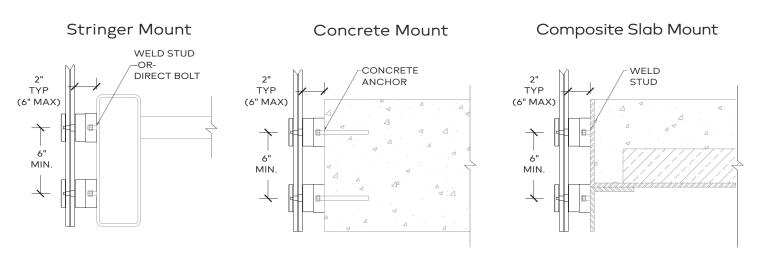
(Shown with Top Cap and optional handrail)



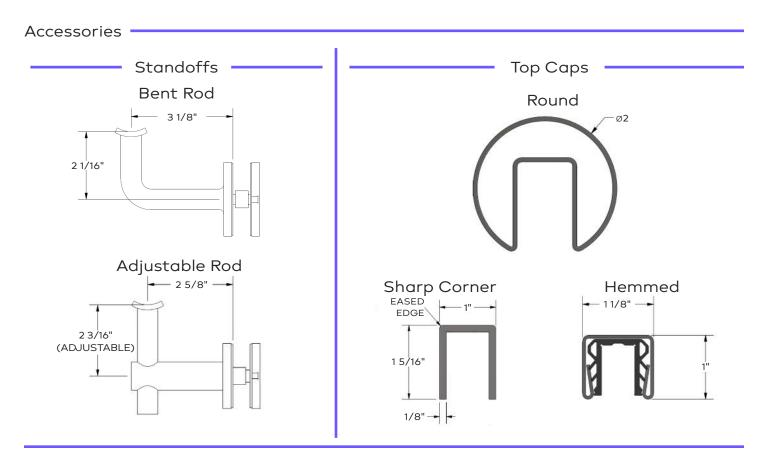
Glass Railing System

SIGHTLINE COMMERCIAL SOLUTIONS

Mounting Details -



Notes: Anchor size and type may vary based on engineering requirements.



7008 Northland Drive, Minneapolis, Minnesota 55428 p: 1-877-215-7245 w: sightlinecommercial.com © 2023 Sightline Commercial Solutions, LLC. All rights reserved.