



Glass Windscreen System

Ascent[™], a post-supported glass windscreen designed for commercial exterior use, delivers unobstructed views while also diverting wind to create a more enjoyable environment and outdoor experience. Designed to withstand 80psf wind loads – eight times the amount of standard windscreens – Ascent[™] is the ideal solution for protecting pools, outdoor dining areas and balconies. At a standard height of 6 ft., Sightline Commercial Solutions' Ascent[™] Windscreen provides extensive coverage for furniture and patrons; however, the product's height is completely customizable.



Glass Windscreen System







Specifications

Material: Mid/End: Extruded Aluminum 4" x 4 1/2" snap-fit posts

Inside/Outside: Extruded Aluminum 4 1/2" x 4 1/2" snap-fit posts

Finishes: Anodized, High Performance Coatings, Powder Coat, Kynar

Height: 6' - 8' A.F.F.

Post Spacing: 4' - 5' On Center

Mount Type: Top, Pedestal, & Facia

Infill: 9/16" Laminated Glass, composite panels

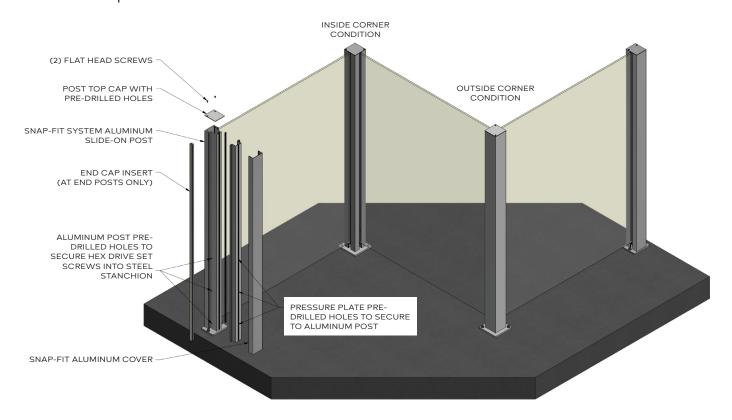
Installation: Performed from walking side (no need for scaffolding or lifts)

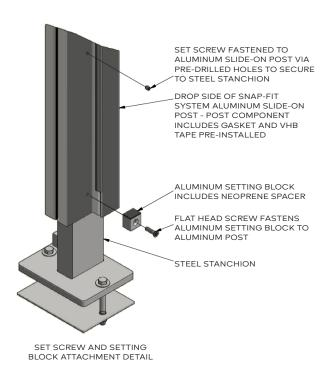
^{*}custom options available


Glass Windscreen System



Product Components



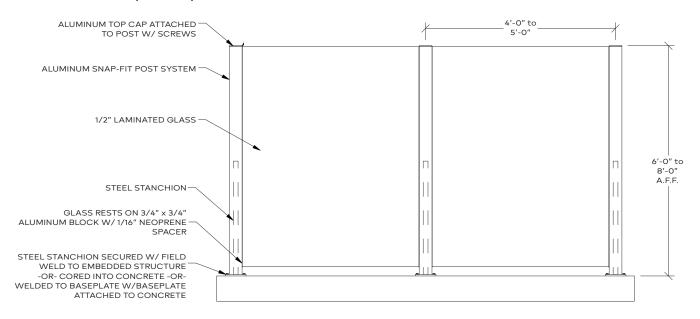




Glass Windscreen System

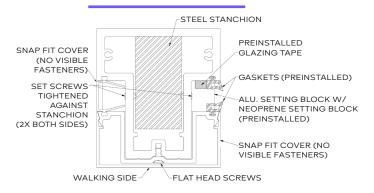


Windscreen Snap Fit System

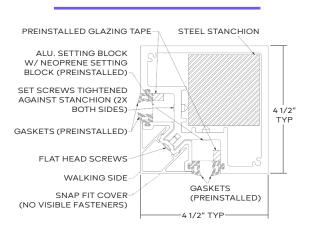


Post Detail -

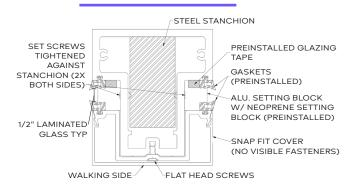
END POST DETAIL



INSIDE CORNER DETAIL



MID POST DETAIL



OUTSIDE CORNER DETAIL

